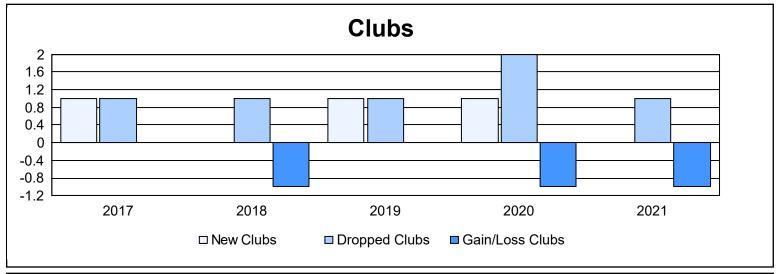
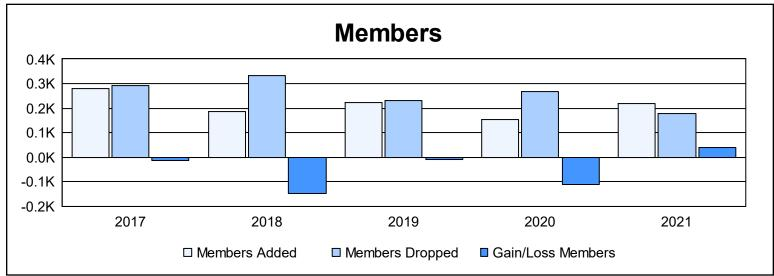
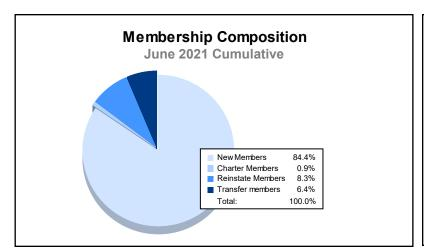
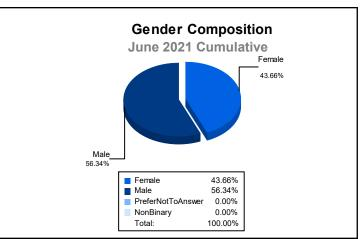
District 50 As of June 2021 Cumulative

Year	New Clubs	Dropped Clubs	Gain/ Loss Clubs	New Members	Charter Members	Reinstate Members	Transfer Members	Total Member Added	Total Members Dropped	Gain/ Loss Members
2016-2017	1	1	0	214	35	27	5	281	293	-12
2017-2018	0	1	-1	150	2	17	16	185	332	-147
2018-2019	1	1	0	173	34	7	9	223	232	-9
2019-2020	1	2	-1	108	19	20	8	155	266	-111
2020-2021	0	1	-1	184	2	18	14	218	179	39
Average	1	1	-1	166	18	18	10	212	260	-48









MBR0065 Page 2 of 2 5/10/2022 2:54:07AM